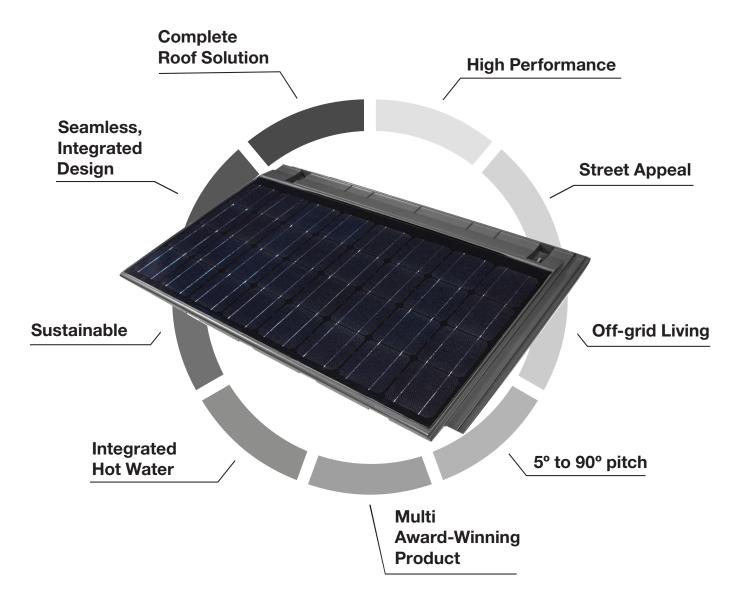


DESIGN PERFORMANCE ENERGY SUSTAINABILITY

Eclipse Solar Roof Tiles



The Designer Solar Roof







1800 00TRAC (8722) tractile.com.au

Best in Category

© Copyright Trac Group Holdings Ltd Tractile is a patented product

Design Features

Large format flat profile tile

This design is a modern interpretation of classic slate tiles. Compared with standard roof tiles, the double height halves the lineal metres of roof battens, and being approximately 8 times larger are faster to install. The lightly textured surface is clear of any screw fixings, provides a natural look and improves surface grip for safety. The low profile tile edge is 18mm.

Hook & Batten fixing system

The patented interlocking design provides easy installation with no external screws penetrating the tile surface. In extreme weather, wind loads are more efficiently distributed into the building structure, preventing point loading and failures around screws or clips.

- The hooks are 80% of the width of the tile to provide maximum fixing strength.
- a) Lower hook is the standard hook position for roof applications.
- b) Upper hook is optional for additional fixing strength and wall cladding applications. c) Additional batten is utilised under both Tractile Eclipse Solar and Eclipse Thermo Tiles to support the tile fins in addition to the hook fixing

Tile overlaps

The large overlapping design provides better protection, allowing application at lower pitches. a) Head and tail lapping zone is 130mm and incorporates unique geometry of a ramp, back wall, offset markings and baffles.

b) Side lapping zone of the overlock and underlock is 55mm and incorporates vertical ribs to control water ingress. A special channel is provided for locating a silicone bead to seal at low roof pitches.

Photovoltaic module

Integrated into the tile creating a flush fitting surface with surrounding tiles.

Pipe channel

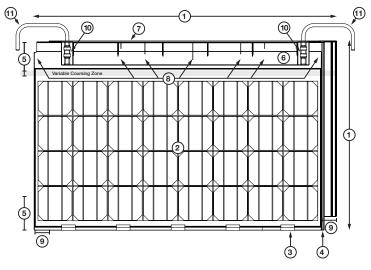
The integrated pipe channel is a heat exchanger.

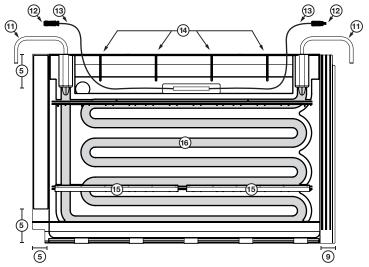
Support fins

Resting on the metal batten and supporting the head of the tile, the fins provide space for additional materials such as insulation, electrical cables and plumbing pipes to be located above the truss and beneath the tile, shielding them from view and providing protection.

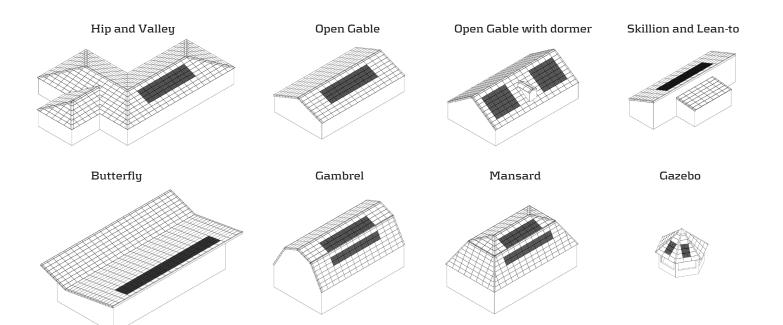
Key:

- 1. Double height & large size 2. Photovoltaic module
- 3. Low profile tile edge
- 4. Silicone bead channel
- 5. Head and tail lap zones
- 6. Ramp
- 8. Offset markers & baffles
- 9. Side lapping 10. SharkBite® push-fit connector 11. Tractile 'U' copper pipe
- 12. MC4 connector
- 13. Cable 600mm 14. Support fins
- 7. Back wall
- 15. Lower hooks
 - 16. Pipe channel





Unlimited Roof Designs



Roof Integrated Photovoltaic Thermal (RIPV-T)

RIPV-T is an innovative solution to maximise the functionality of a roof tile, to provide a covering that also harvests energy for electricity and heated water.

Utilising advanced materials and technology, Tractile is a complex solution delivered in a simple package, that is suited to a wide range of architectural styles.

Traditional roofing and solar use photovoltaic modules applied onto a roof, over the existing roof material. While functional from an engineering perspective, the contrast of materials is not designer friendly, nor aesthetically pleasing.

The evolution is to integrate the photovoltaic modules with the roof. Whilst other solar roof tiles can suffer from overheating and therefore a reduction in electricity generated, Tractile solar roof tiles are cooled by the integrated water channels, which increases the electrical performance of the PV module, with the added benefit of pre-heating the water and reducing the heat load on the house.

The electricity and pre-heated hot water generated from the Tractile roof tiles can be used to meet the energy and hot water requirements of the owners such as:

· Hot water systems

Space heating systems

Pool heating systems

- · Powering electrical equipment
- Charging battery energy storage systems
- Charging electric vehicles
- Selling power to electricity grid

Tractile Eclipse Solar Roof Tiles are designed to seamlessly integrate with the Tractile Eclipse Roof Tiles and the Tractile Eclipse Thermo Tiles as part of a complete high performance roofing solution.

PV Specifications

98W Frameless PV Module

| Panel Dimensions | H 1040 mm L 574 mm W 5 mm | | |
|-------------------------------------|---|--|--|
| Front Cover | 3.2mm tempered glass | | |
| Back Cover | Tedlar / Kynar backsheet (black or white) | | |
| Cable Length | 600 mm x 2 (cross sectional area 4 mm²) | | |
| Connectors | MC4 | | |
| Cell Type | Monocrystalline | | |
| Efficency | >20.4% | | |
| NOCT | 45+/-2°C | | |
| Temperature Coefficient | Pmax: -0.42 %/°C, Voc: -0.34 %/°C, lsc: 0.05 %/°C | | |
| Operating Temperature | -40°C ~ +80°C | | |
| Power Tolerance | -3% ~ +3% | | |
| Pmp | 98W | | |
| lsc | 3.89A | | |
| Voc | 34.22V | | |
| Imp | 3.56A | | |
| Vmp | 27.5V | | |
| Maximum System Operating Voltage | 1000V | | |
| Certification | ISO 9001, ISO 14001, OHSAS 18001, CE, IEC 61215, IEC 61730 TUV certified | | |
| Performance Warranty | 90% of power output for 10 years and 80% for 25 y | | |

System Sizing

| Tractile Eclipse capacity in kWp | Number of Eclipse tiles | Eclipse roof area in sqm | Yearly PV output in kWh | Yearly HW output in kWh | Total kWh/year |
|-------------------------------------|----------------------------|-----------------------------|----------------------------|----------------------------|-------------------|
| 3 | 30 | 18 | 4380 | 1460 | 5840 |
| 5 | 50 | 30 | 7300 | 2433 | 9733 |
| 6 | 60 | 36 | 8760 | 2920 | 11680 |
| 10 | 100 | 60 | 14600 | 4867 | 19467 |
| 20 | 200 | 120 | 29200 | 9733 | 38933 |

*Outputs based upon average Australian solar irradiance conditions and PV performance of ~4kWh/kWp per day.

Electricity Usage

Average 4 person family in Australia uses 15-25kWh per day, or 5475-9125kWh per year.

Domestic Hot Water

The pre-heated hot water from the Tractile Eclipse Solar tiles can be utilised for domestic hot water via an integrated heat exchange hot water tank system.

Hydronic Space Heating

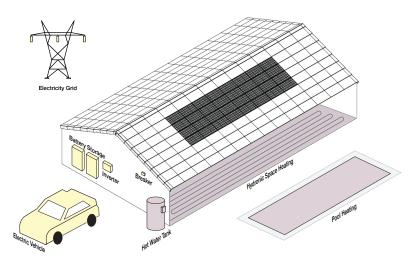
Tractile Solar Tiles are used in conjunction with hot water tank and heat pump technology.

Pool Heating

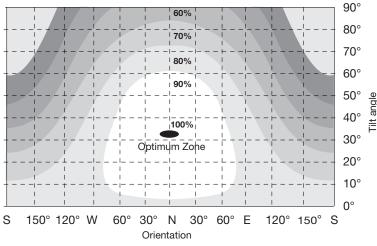
The pool's surface area equals the required area of solar roof tiles (-20%~ +20%).

Electric Vehicles

A daily travel range of 55kms to 80kms can be charged from approximately 3kWp of PV (18sqm of Tractile Eclipse Solar Roof Tile).



Orientation and tilt angle performance guide - Sydney, Australia



Thermal Specifications

The performance of a solar thermal hot water system is dependent on:

| Solar irradiance | Water inlet temperature |
|---|---|
| Ambient temperature | Hot water tank |
| Wind speed | Hot water consumption |

The Tractile Eclipse range includes:

1) Eclipse Solar Roof Tile

This is a roof integrated photovoltaic thermal product producing both electricity and heated water. The balance between cooling the PV and heating water is controlled by the flow rate of circulating fluid through the tiles. High flow rates increase electricity outputs (by 7% - 12%) but reduce heated water. Low flow rates reduce electricity outputs but increase heated water. An optimal system wide temperature is 35°C to 40°C.

2) Eclipse Roof Tile

This is a modern large format composite roof tile that works seamlessly with the Tractile Eclipse Solar tiles. Offering many benefits over traditional stand-alone roofing products such as Category 5 cyclone and large hail resistant, BAL-40 rating and suitable for 5°-90° pitch installation.

3) Eclipse Thermo Roof Tile

This is a roof integrated thermal product producing only heated water. These tiles are designed to maximise the solar thermal hot water output. An optimal system wide temperature is 55°C to 70°C.

Tractile Roof Components

Eclipse Roof Tile

Dimensions Physical 1100 mm x 690 mm x 7 71 mm **Dimensions Exposed** 1050 mm x 565 mm Coverage 1 tile = 0.593 sqm 1.6 tiles per sqm Weight 8.10 kc



Eclipse Thermo Roof Tile

Dimensions Physical 1100 mm x 690 mm x 71 mm Dimensions Exposed 1050 mm x 565 mm **Coverage** 1 tile = 0.593 sqm 1.6 tiles per sqm Weight 19.56 kg Photovoltaic Capacity 0 watt peak Water Capacity 1 litre



Eclipse Barge Tiles

Dimensions Physical 595 mm x 200 mm x 200 mm **Dimensions Exposed** 570 mm x 200 mm Coverage 1 tile = 0.114 sam Weight 3.00 kg

Eclipse Ridge End Cap

Dimensions Physical 467 mm x 410 mm x 100 mm **Dimensions Exposed** 280 mm x 410 mm Coverage 1 tile = 0.115 sam Weight 2.20 kg

Eclipse Solar Roof Tile

Dimensions Physical 1100 mm x 690 mm x 71 mm **Dimensions Exposed** 1050 mm x 565 mm Coverage tile = 0.593 sqm 1.6 tiles per sqm Weight 19.56 kg Photovoltaic Capacity 100 watt peak Water Capacity 1 litre



Eclipse Ridge Tile

Dimensions Physical 1100 mm x 395 mm x 95 mm Dimensions Exposed 1050 mm x 395 mm Coverage tile = 0.415 sam Weight 3.87 kg

Eclipse Hip Tile

Dimensions Physical 820 mm x 390 mm x 55 mm Dimensions Exposed 750 mm x 395 mm Coverage 1 tile = 0.293 sam Weight 2.24 kg

Eclipse Barge End Cap

2.20 ka

Eclipse Batten

Dimensions Physical 3000 mm x 75 mm x 20 mm Material Thickness 0.75 mm Truss Span 600 mm - 900 mm Weight 0.8 kg per lineal metre



Tractile Eclipse Solar Features & Benefits

High Performance

· outperforms all other roofing products produces more electricity per square metre than traditional solar due to cooling the PV modules increased R-values

Seamless, Integrated Design

- · integrates with Tractile Eclipse Roof tiles 4 in 1 combination of roof + insulation + electricity + hot water
- · no projections above the roof plane
- hidden fixing system
- works with all typical roof structures and designs all accompanying electrical and plumbing services incorporated within the tile build up height

Integrated Hot Water

- water cools the PV modules increasing performance up to 12% over stand alone solar water channels remove heat from roof to be used
- as required for domestic hot water, pool heating and hydronic floor heating etc
- hot water and pool heating are traditionally the largest consumers of energy

Sustainable

- low embodied energy 8 x more sustainable than concrete and steel roofing products in terms of energy required to manufacture
- (MJ)
- lower carbon footprint
- 4.5 x more sustainable than concrete and steel roofing products in terms of carbon emissions (Kg of CO2)
- designed considering a complete cradle to cradle lifecycle analyisis

Off-grid Living

- reduce or eliminate your electricity bills
- Tractile will save you money
- energy independence
- battery storage options electric vehicle compatible
- return on investment

Complete Roof Solution

- Eclipse Solar Thermal Tiles
- Eclipse Tiles ridge, hip and barge products to compliment Eclipse Roof
- integrated electricity and hot water generation
- patented Tractile batten fixing system naturally insulating materials

Multi Award-Winning Product

- designed and developed in Australia winner of numerous design awards including Best Design, Sustainability and Product Category
- patented hook fixing batten system
- large format design
- double height
- exceptional strength
- 130mm tile overlap as standard
- 55mm side lock

5-90° Pitch

- optimum range of 10° to 90°
- 5° to 10° possible using silicone in channels
- less than 5° with secondary roof system can be used as wall cladding
- most versatile product on the market

Street Appeal

- suits a wide range of Architectural styles, both modern and traditional
- can be installed "in line", half lap, quarter lap, 1/3rd lap, or as required
- adds value to the property
- no unsightly "bolt on" solar panels
- limitless colour options
- sleek 18mm tile edge profile new builds and replacement roofs
- Visit Tractile.com.au or call our solar roofing experts to enquire about your project today

Dimensions Physical 190 mm x 410 mm x 100 mm Dimensions Exposed 280 mm x 395 mm Coverage 1 tile = 0.111 sqm Weight